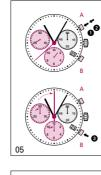
RONDA startech - Movement Cal. 5030.D & 5021.D

User's Manual English

You have decided to buy a watch, which was assembled by a watchmaker using a Ronda movement. Please note that no watches are produced or distributed under the Ronda brand.

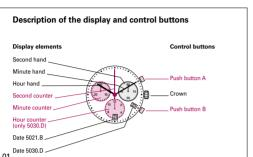
In case of repairs, guarantee claims and questions concerning the functioning of a watch, purchasers and consumers should contact their retailer or the watch manufacturer, for which the relevant information can be found in the sales or guarantee documentation provided with the watch.

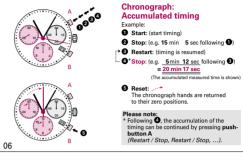


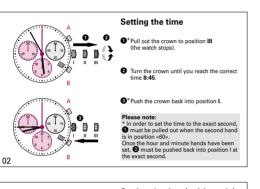
Chronograph: Basic function

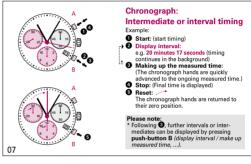
Example:

- Start: Press push-button A.
- Stop: to stop the timing, press push-button A once more and read the chronograph hands: 1h/20min/38 sec.
- 3 Zero positioning: ...*
 Press push-button B.
 (The chronograph hands will be reset to their zero positions.)

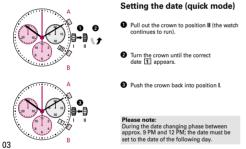








Adjusting the chronograph



Setting the date/time following a battery change

